2022



STATE OF THE ECONOMY

In Northern Nevada

WELCOME

"EDAWN's State of the Economy in Northern Nevada" Economic Update

January 27, 2022



WELCOME

Nick Rossi

Vice Chair/EDAWN Board
CEO / LP Insurance Services, LLC



New Platinum Major Investors



MOBE ACOMA

INTEGRATED HEALTH



New Presidential Gold Major Investors



Google LLC
Google Data Centers

THEABI JONES

Panasonic



2021 New Gold Investors

Gold Investors:

- Acres Advisory Group
- Cushman & Wakefield
- Gilbane Building Company
- Greenberg Traurig, LLP
- IT Avalon
- K7 Construction, Inc.

- MUFG Union Bank
- Novo Logistics
- Phelps Engineering
- Plenium Builders
- Renewable Energy Park
- Reno Engineering Corporation
- River City Logistics



Regional Public / Private Partners

City of Reno	UNR	State Offices			
City of Sparks	TMCC / WNC	Nevada JobConnect			
City of Fernley	DRI	NVIE			
Washoe County	RSCVA	Reno-Tahoe Airport Authority			
Storey County	The Chamber	NV Energy			
Washoe County School District	Nevada Museum of Art	Downtown Reno Partnership			
GOED	RTC	Investors			
DETR	NCET	Many Others!			

Mike Kazmierski President & CEO EDAWN






HAPPY NEW YEAR

Michael Brown

- **Director, Nevada Governors** Office of Economic **Development**
- Former Director, NV Dept. of **Business & Industry**
- Former President, Barrick Gold, USA
- Former Special Asst. to the Director of the U.S. Mint Nevada Governor's Office of




Empowering Success






EDAWN Coin!

This Coin Is Presented In Recognition Of Exceptional Leadership, Engagement, And / Or Cooperation In Support Of Reno-Sparks Regional Economic Development Efforts!





New 2022 Board Members

Abbi Whitaker Owner/ President The Abbi Agency





Carli Kinne
General
Counsel
Panasonic
Energy of
North America



Kate Franko
Global Data Center
Public Affairs
Google LLC



Scott Pruneau
Chief Executive
Officer
ITS Logistics



Value Quraishi
Owner
Value Venture
Studio Inc

Outgoing EDAWN Chair 2020-2021



Keith Burrowes

- Sierra Integrated Systems,
 President
- LECTRIX LLC & LECTRIX Int'I BV, Former President & CEO
 - 28 years at Bechtel
- Past Chairman of the Board,
 Reno Philharmonic Association



2020 Departing Board Members

- Andrew Diss
- Robert Goldberg
- Michael Scolari
- Charlene Bybee
- Heidi Gansert
- Marshall McBride

Thanks For Your Service!





2021 Departing Board Members

Stuart Brady

Lindsey Dal Porto

- Michael Klaich
- Erin Metscher
- Tony Slonim


Thanks For Your Service!






EDAWN Coin!

This Coin Is Presented In Recognition Of Exceptional Leadership, Engagement, And / Or Cooperation In Support Of Reno-Sparks Regional Economic Development Efforts!






Washoe County School District Feature


- Tackling Challenges With Eyes
 On the Future
- Students Leading By Example
- Making Learning Fun Pre-K
- Integration of Arts & Education
- Support Through The Pandemic
- Growth & Building on Success
- Math Skills & Innovative Instruction
- Academic and Social Skills in Early Grades






EDAWN Coin!

This Coin Is Presented In Recognition Of Exceptional Leadership, Engagement, And / Or Cooperation In Support Of Reno-Sparks Regional Economic Development Efforts!





Brian Gordon



- Principal Analyst With Applied Analysis, A Leading Economic Analysis and Research Firm
- Native Nevadan & Certified Public Accountant



- Experience in Economics, Real Estate, Technology & Hospitality Consulting
- Board of Directors & Treasurer of the Southern Nevada Home Builders Association & member of NAIOP





PRESSING FORWARD



SUPPLY CHAIN WEALTH & SPENDING

JOB MARKET

ON THE HORIZON





PRESSING FORWARD



SUPPLY CHAIN







Forbes

FEBRUARY 23, 2020



CLOSURES



DECEMBER 1, 2020

U.S. FACTORY ACTIVITY SLOWS; COVID-19 RESURGENCE HITS WORKERS



MARCH 25, 2020

DETAILS OF INCREASING PLANT
SHUTDOWNS AMID COVID-19
PANDEMIC

THE WALL STREET JOURNAL.

May 11, 2020

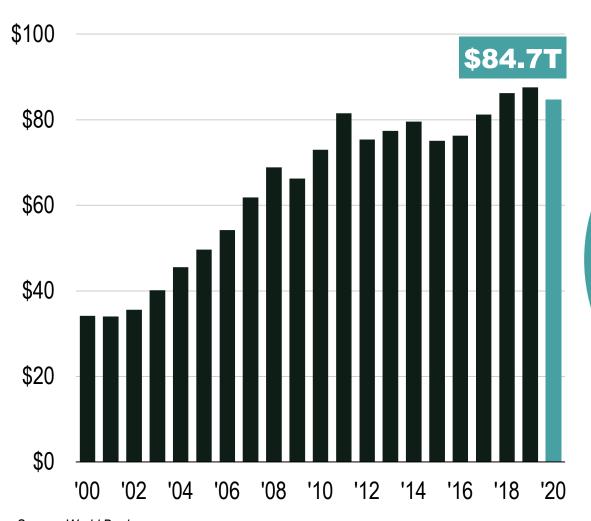
FACTORIES CLOSE FOR GOOD AS CORONAVIRUS CUTS DEMAND





Global Productivity

Worldwide Gross Domestic Product



Total GDP Fell by 3.3% In 2020

Source: World Bank

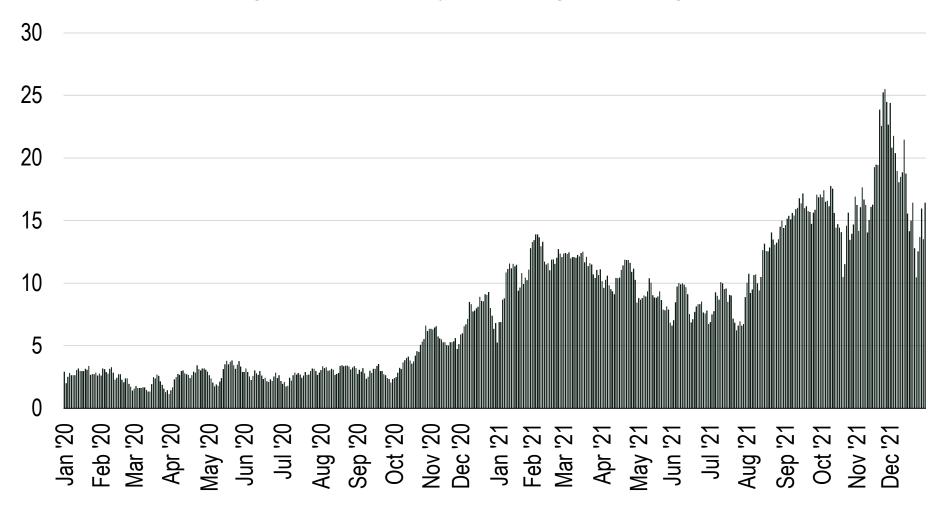






Average Days at Anchor/Berth

Port of Los Angeles | 7-Day Rolling Average



Source: Port of Los Angeles



96 Ships Waiting

7,000 Containers

\$32B

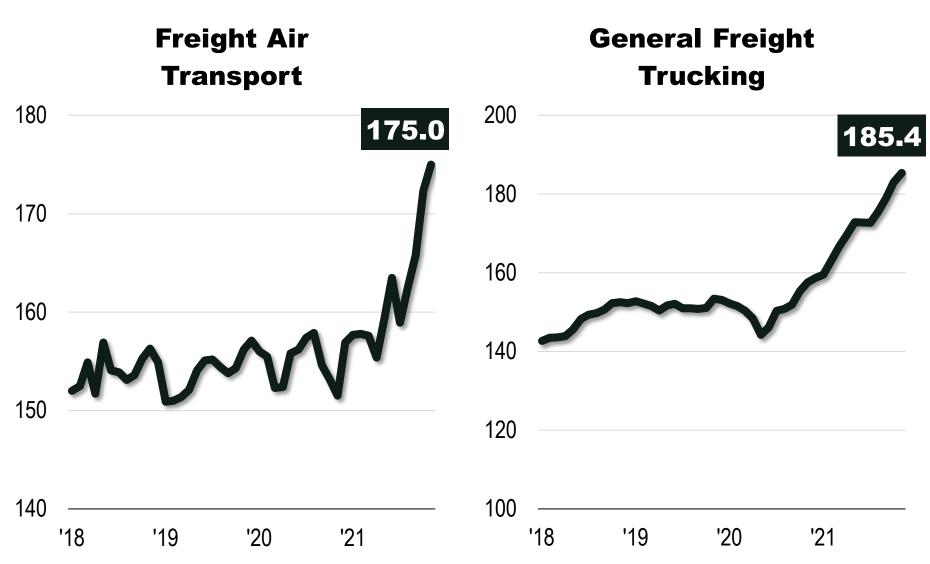
_\$\$\$	_\$\$\$	_\$\$\$	_\$\$\$	\$\$\$	_\$\$\$	_\$\$\$	_\$\$\$	_\$\$\$	_\$\$\$	_\$\$\$
_\$\$\$	_\$\$\$	_\$\$\$	_\$\$\$	\$\$\$	_\$\$\$	_\$\$\$	_\$\$\$	_\$\$\$	_\$\$\$	_\$\$\$
\$\$\$	\$\$\$	\$\$\$	\$\$\$	\$\$\$	\$\$\$	\$\$\$	\$\$\$	\$\$\$	\$\$\$	\$555
				\$\$\$						
				\$\$\$						
_\$\$\$	\$\$\$	_\$\$\$	_\$\$\$	\$55	\$\$\$	\$\$\$	\$\$\$	\$\$\$	\$\$\$	\$\$\$
\$\$\$	\$\$\$	\$\$\$	_\$\$\$	\$\$\$	\$\$\$	_\$\$\$	\$\$\$	_\$\$\$	_\$\$\$	\$\$\$
555	333	335	333	\$\$\$	355	333	335	333	333	555

Source: Freight Waves; Forbes. Note: Estimated as of December 5, 2021.





Freight Cost Index



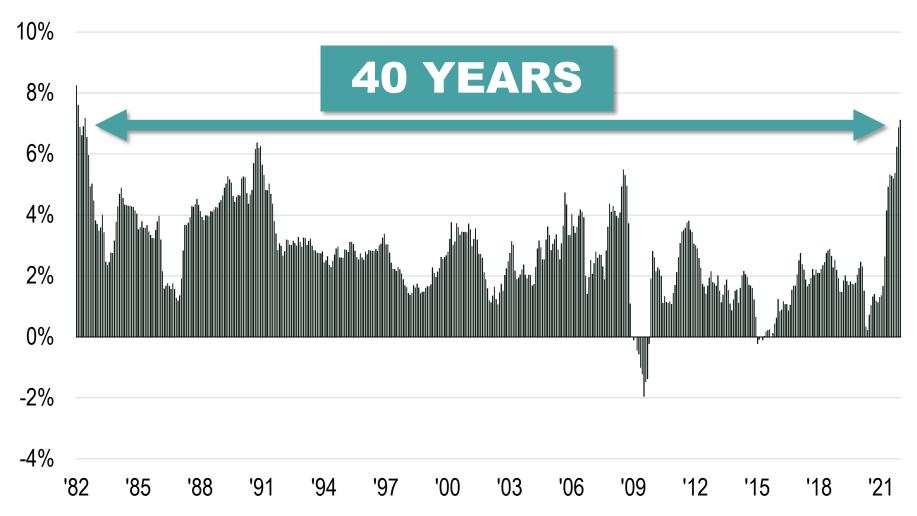
Source: Bureau of Labor Statistics

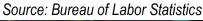




Consumer Price Index

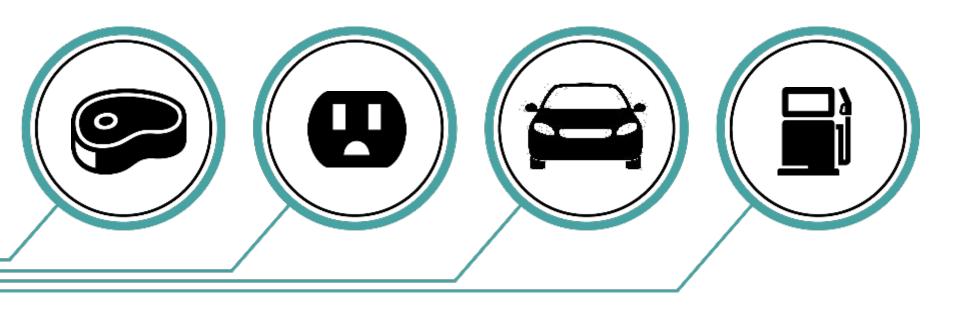
Year-Over-Year Growth







Year-Over-Year Change in Inflation



Meat, Poultry, Fish & Eggs

Energy

Used Automobiles

+13% +33% +37% +58%

Gas

Source: Bureau of Labor Statistics. Note: Consumer Price Index growth.



PRESSING FORWARD



WEALTH & SPENDING





NEWFOUND WEALTH







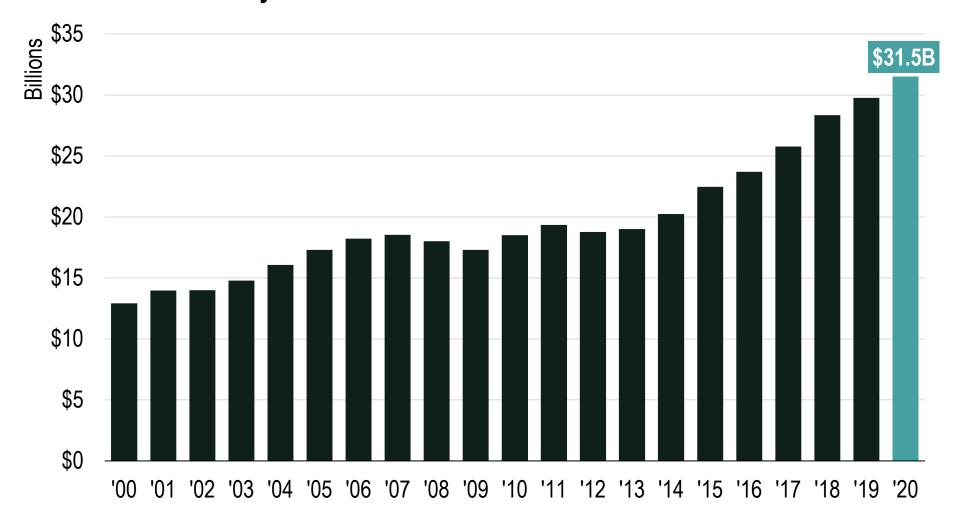
INCOME INVESTMENTS REAL ESTATE





Total Personal Income

Washoe County

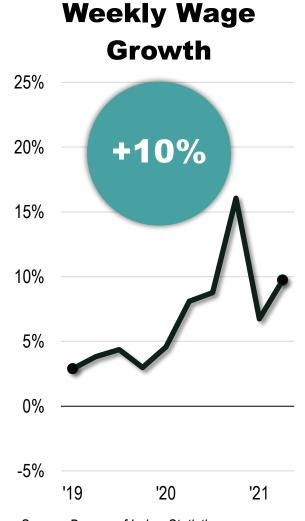


Source: Bureau of Economic Analysis



Washoe County Wage Growth

Compared to 2019

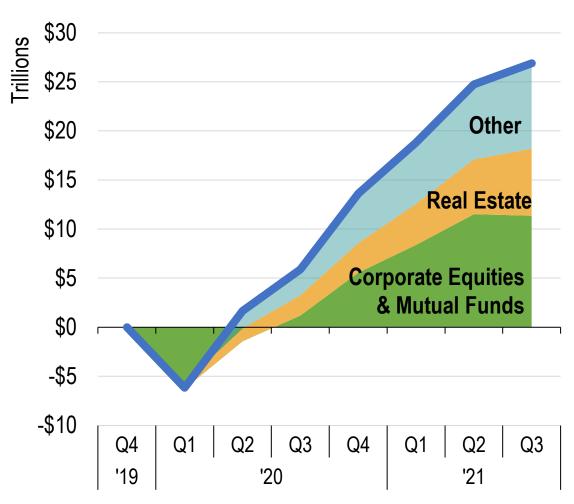






Growth in Household Wealth

United States



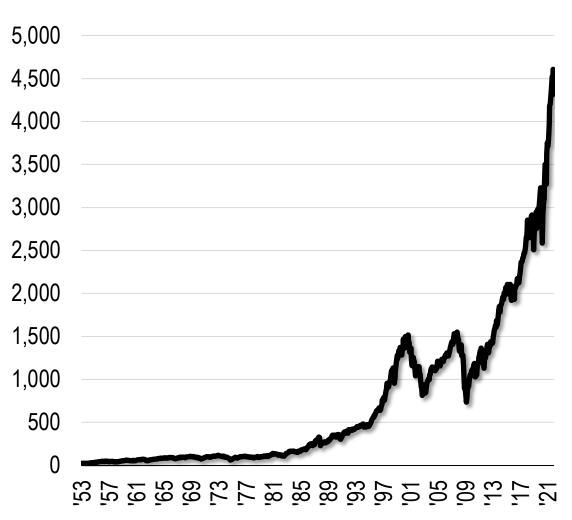
\$26.9T
Household Wealth
Added Since
Q4 '19

Source: Federal Reserve



S&P 500 Index

United States



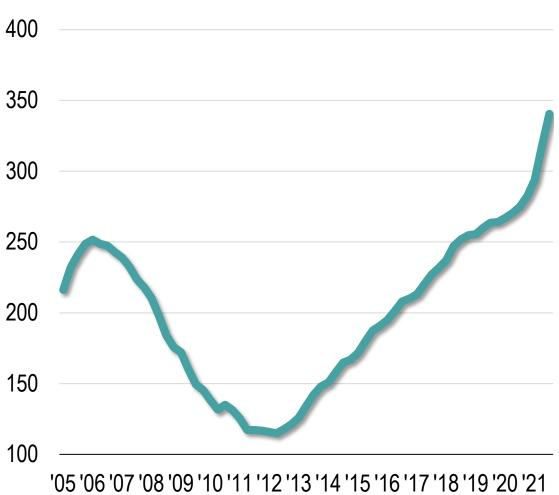


Source: Yahoo Finance



House Price Index

Reno MSA | All-Transactions



\$11.2B
Added Home
Equity Since

Q4 '19

03 00 07 00 03 10 11 12 13 14 13 10 17 10 13 20

Source: Federal Housing Finance Agency



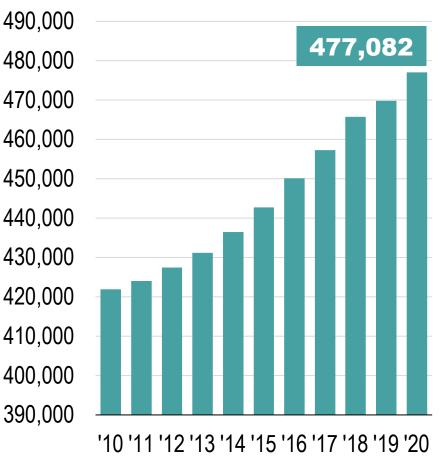
WHEN DOES THE MUSIC STOP?



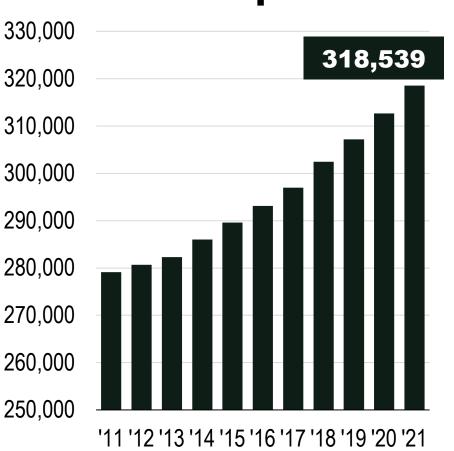


Northern NV Population Growth





Electric Meter Hookups



Source: Nevada Department of Motor Vehicles; NV Energy



Mortgage Interest Rates

Fixed Rate

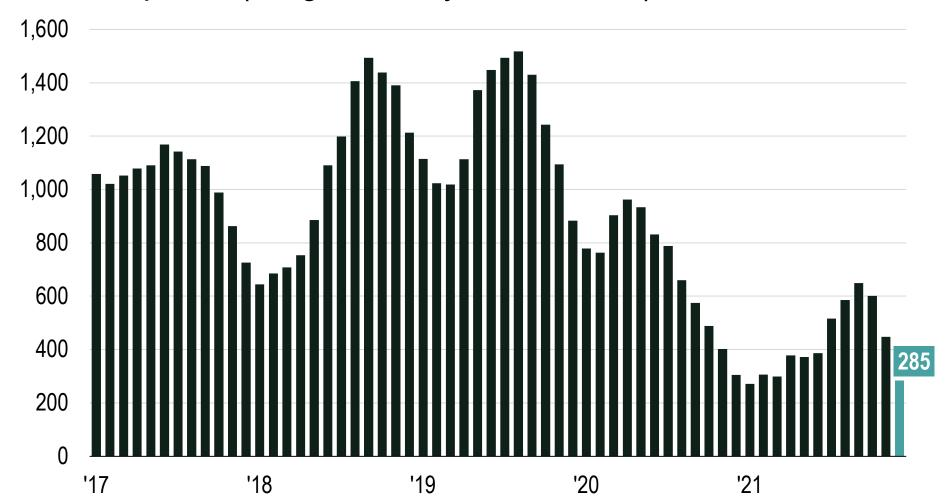


Source: Freddie Mac



Active Inventory

Reno-Sparks (Single Family Residential)

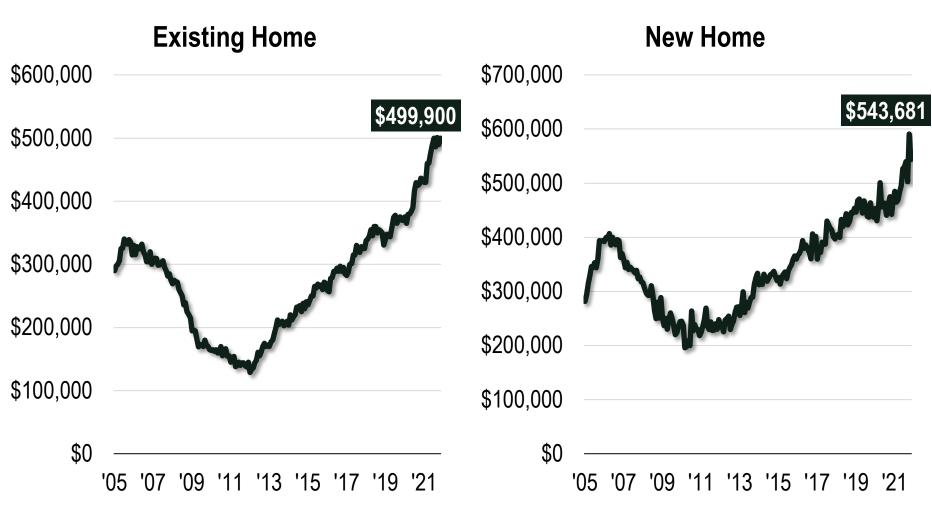


Source: Reno-Sparks Association of Realtors



Median Closing Price

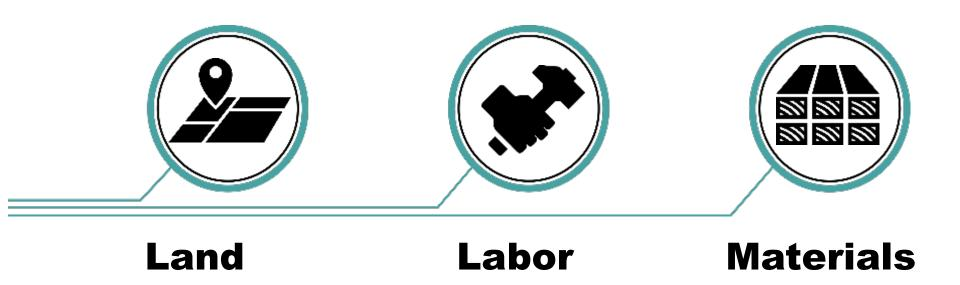
Washoe County



Source: Applied Analysis



Rising Cost of Development



Housing Opportunity Index

Reno MSA



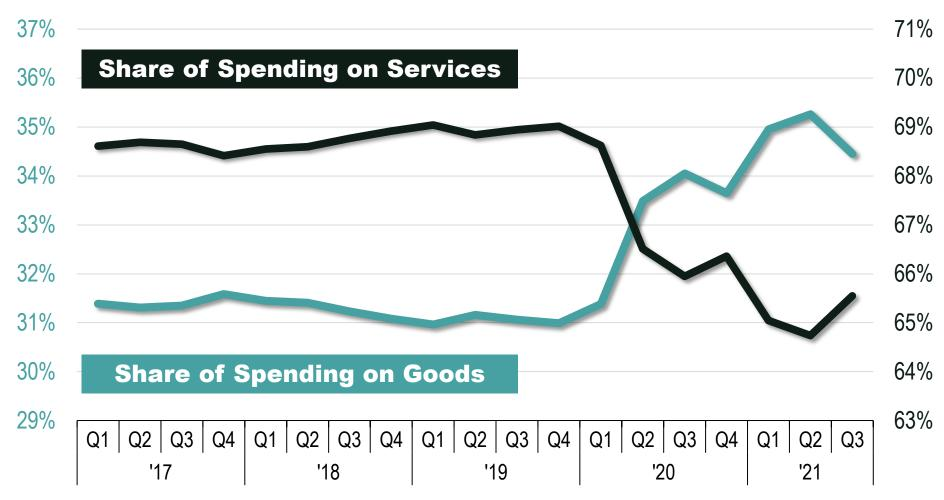
Source: National Association of Homebuilders





Consumer Expenditures

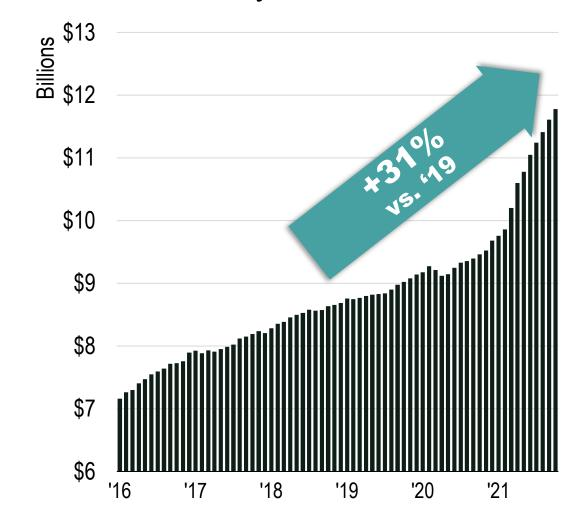
United States



Source: Bureau of Economic Analysis



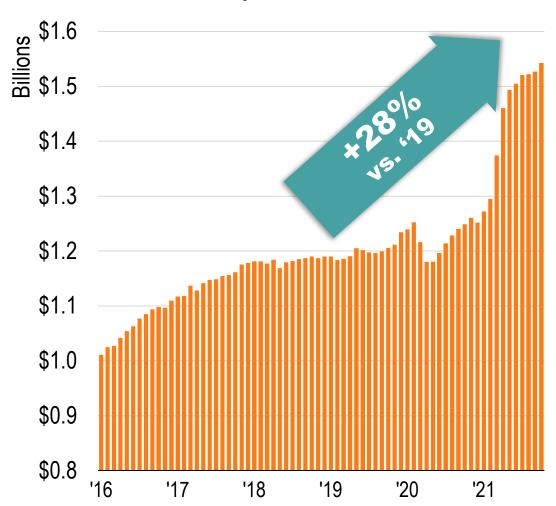
Washoe County







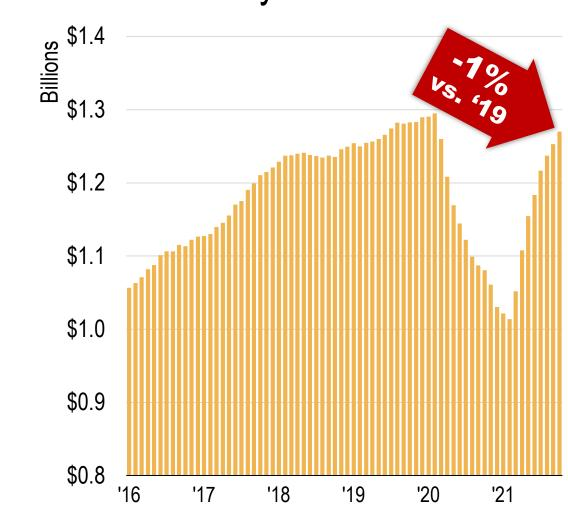
Washoe County







Washoe County



\$1.3B
Food Services &
Drinking Places



Washoe County



\$847M Online Retailers



PRESSING FORWARD

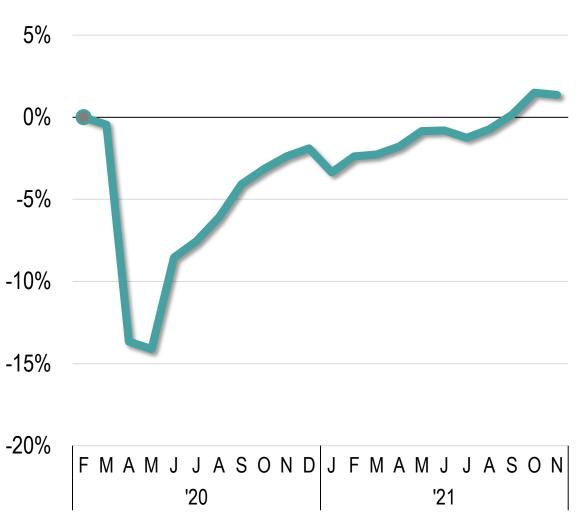


JOB MARKET





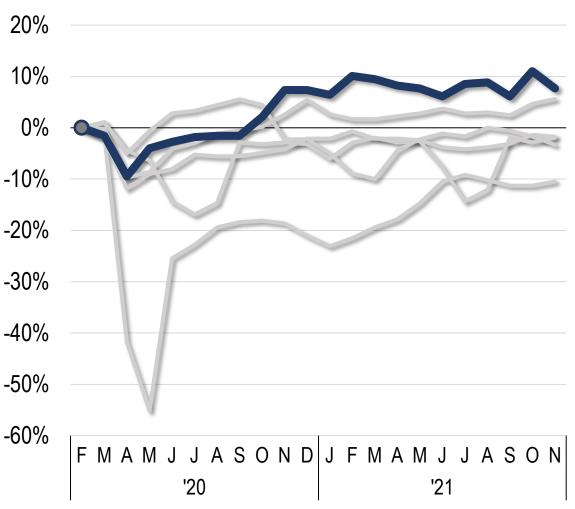
Northern Nevada



+3,400
Jobs vs. Feb. '20



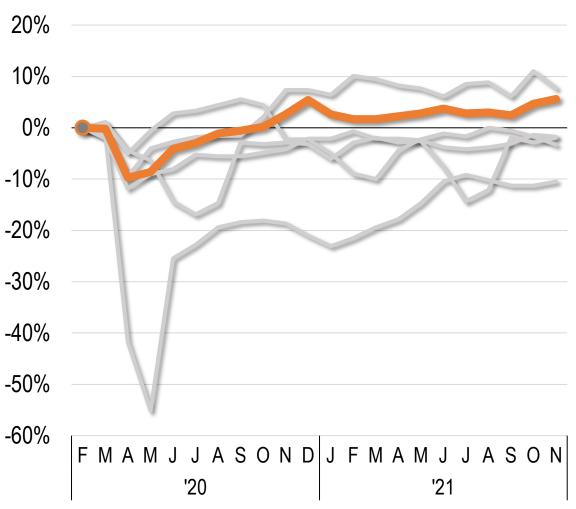
Northern Nevada



+2,500
Professional
& Bus. Services



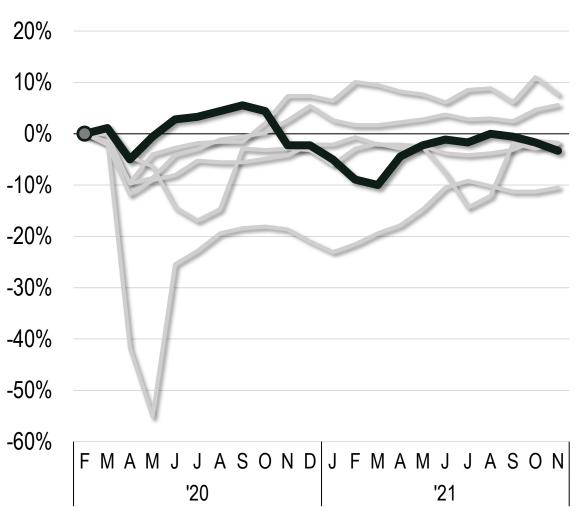
Northern Nevada



+3,000
Trade, Trans.
& Utilities



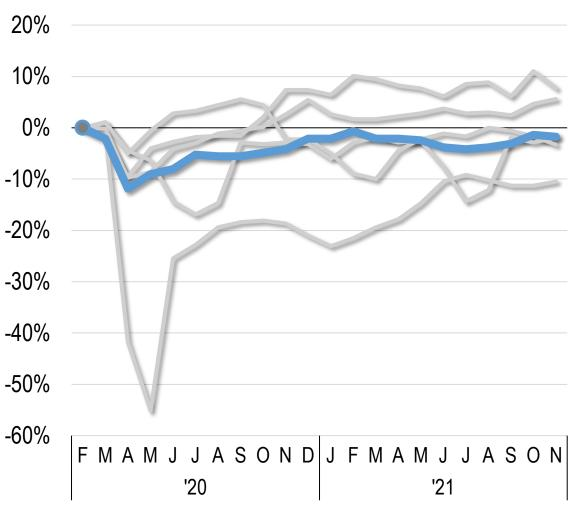
Northern Nevada







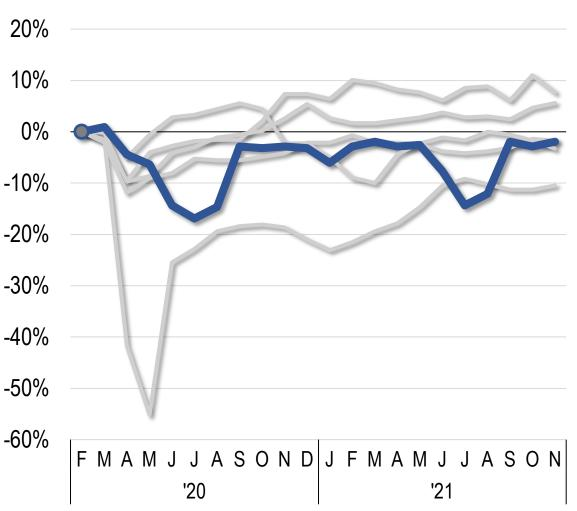
Northern Nevada



-500
Education & Health Services

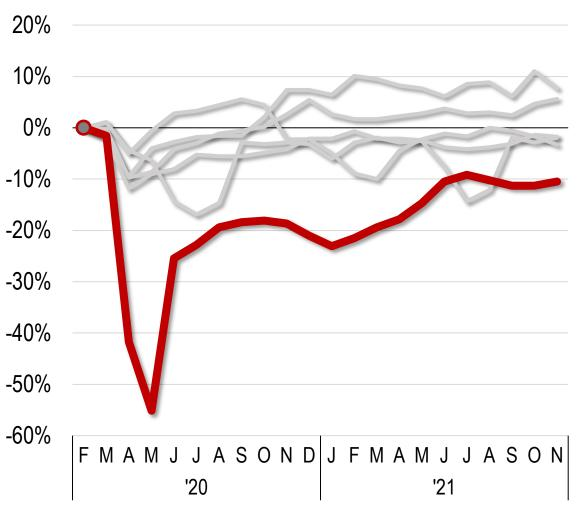


Northern Nevada



-600 Government

Northern Nevada

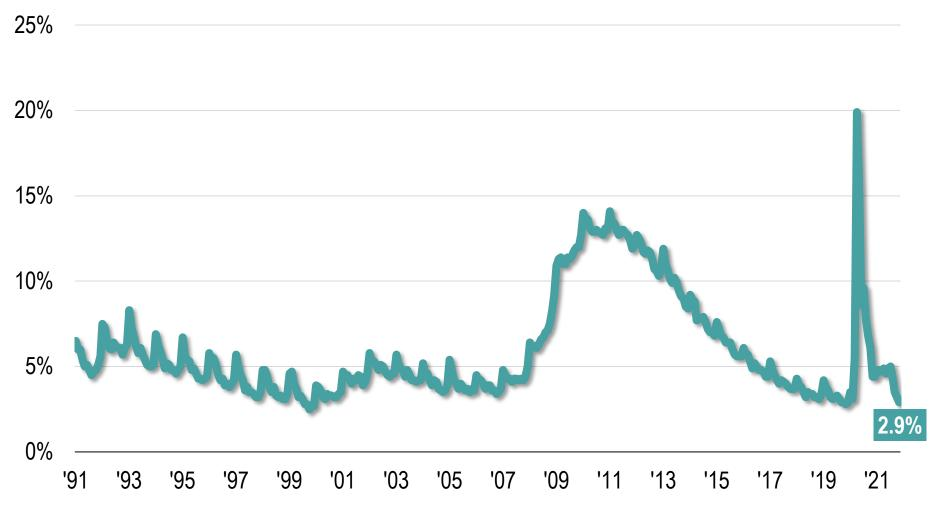


-4,000 Leisure & Hospitality



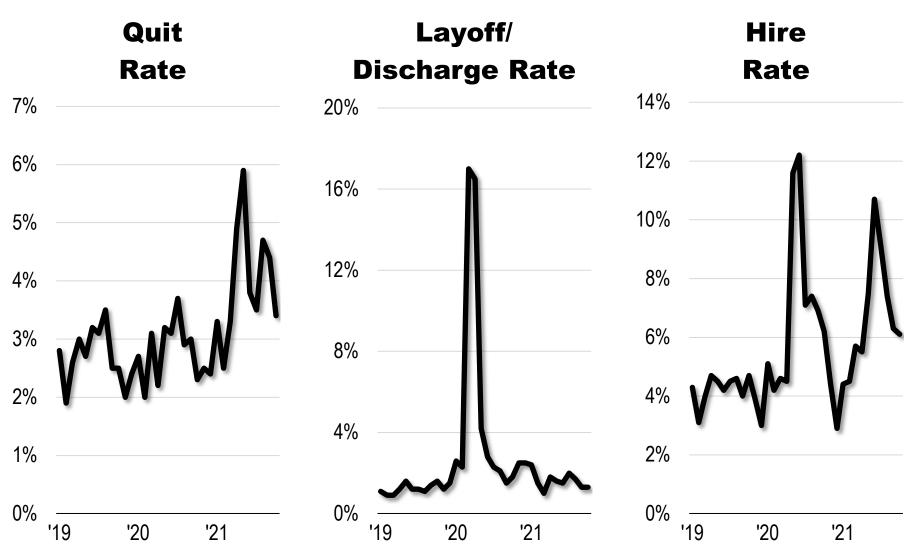
Unemployment Rate

Reno MSA





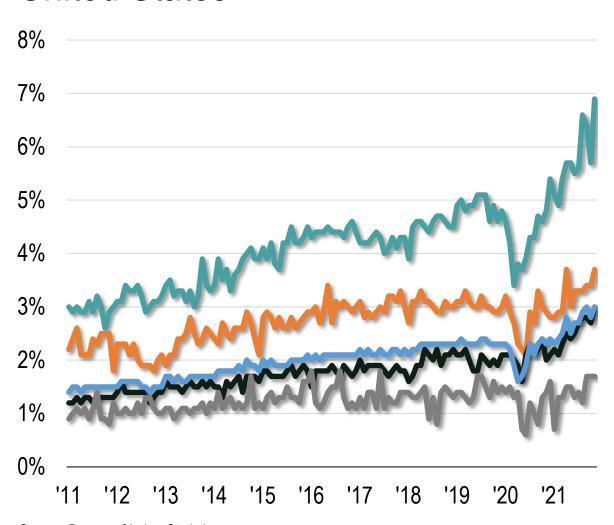
Nevada's Workforce Turnover





Job Quit Rate by Industry

United States



69% Accommodation & Food Service

3.7% Professional & Business Services

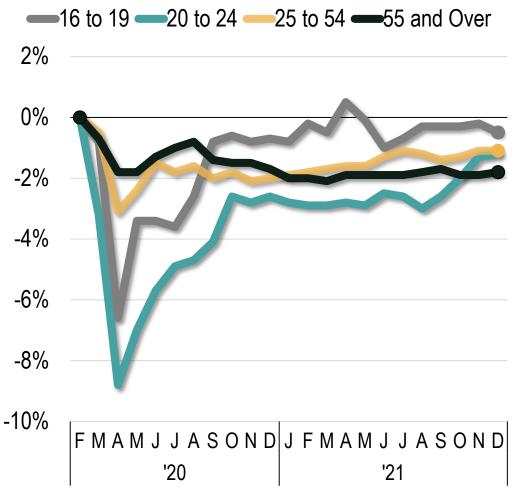
3.0% Total Nonfarm

3.0% Health Care & Social Assistance

1.7% Educational Services

Labor Force Participation Rate

United States | Recovery to Pre-pandemic Level



Return to
Labor Force
Slower For
Older Workers



Where did the workers go?





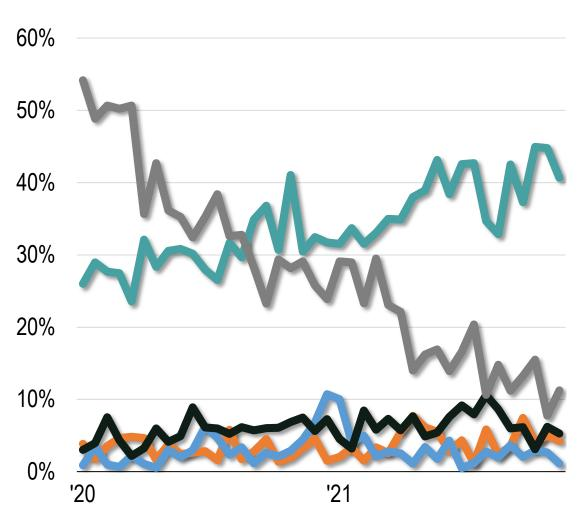






Reasons For Not Working

Nevada



40.6% Retired

11.3% Pandemic Affected Employer

5.3% Child Care

4.2% Didn't Want to Work

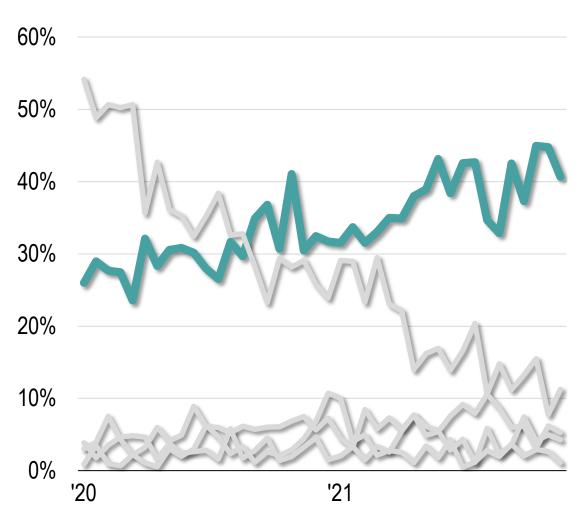
1.1% Had COVID or Cared for Someone with It

Source: Census Bureau



Reasons For Not Working

Nevada



40.6% Retired

11.3% Pandemic Affected Employer

5.3% Child Care

4.2% Didn't Want to Work

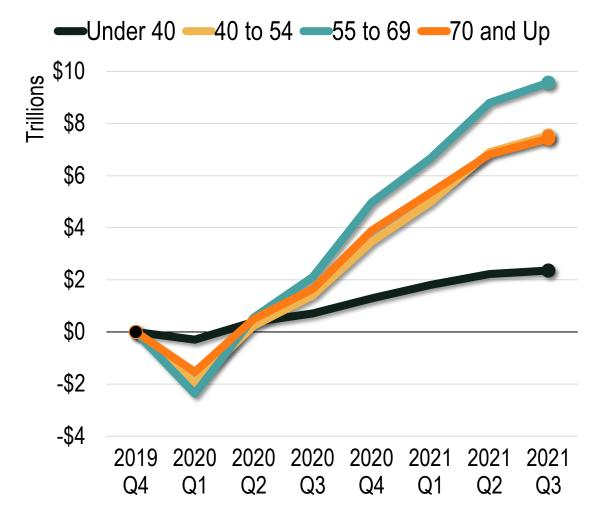
1.1% Had COVID or Cared for Someone with It

Source: Census Bureau



Net Worth Growth by Age

United States



+9.6T
In Net Worth
For 55-69
Age Group

Source: Federal Reserve

PRESSING FORWARD



ON THE HORIZON





\$10.98





Development Pipeline

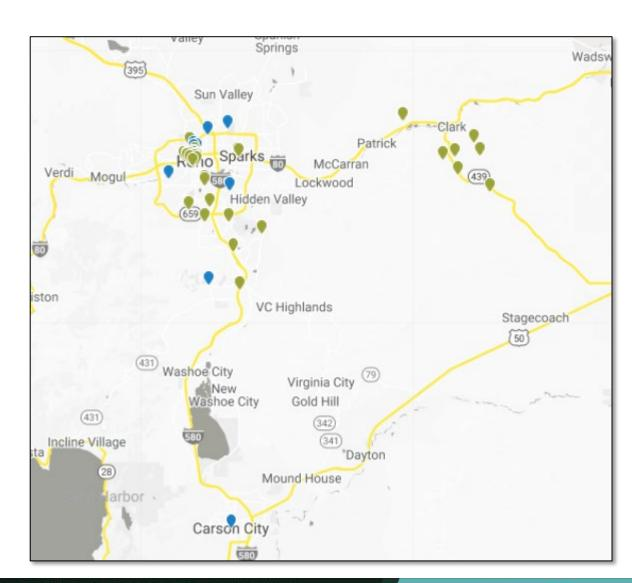
Northern Nevada

Privately Funded Projects

\$8.5B

Publicly Funded Projects

\$2.5B



Source: Applied Analysis and Third Party Media

















PRESSING FORWARD



SUPPLY CHAIN WEALTH & SPENDING

JOB MARKET

ON THE HORIZON







Mike Kazmierski President & CEO EDAWN




What Is EDAWN?

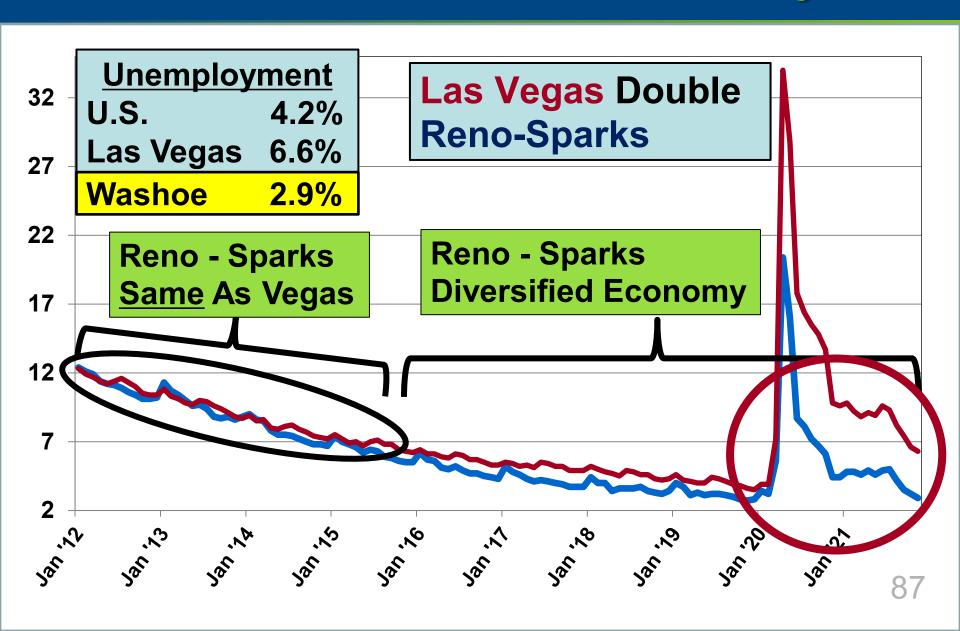
Economic Development Authority Of Western Nevada

- Non-Profit That Leads Economic Development Efforts Of The Region
- Mission To Attract / Retain & Grow Quality Jobs
- One Of Seven State Development Authorities
- Only <u>Community Board</u> With Members From: Government, Business, Education & Partners Airport Authority Is A Board Member
- Area Of Responsibility Metro Area to Fernley

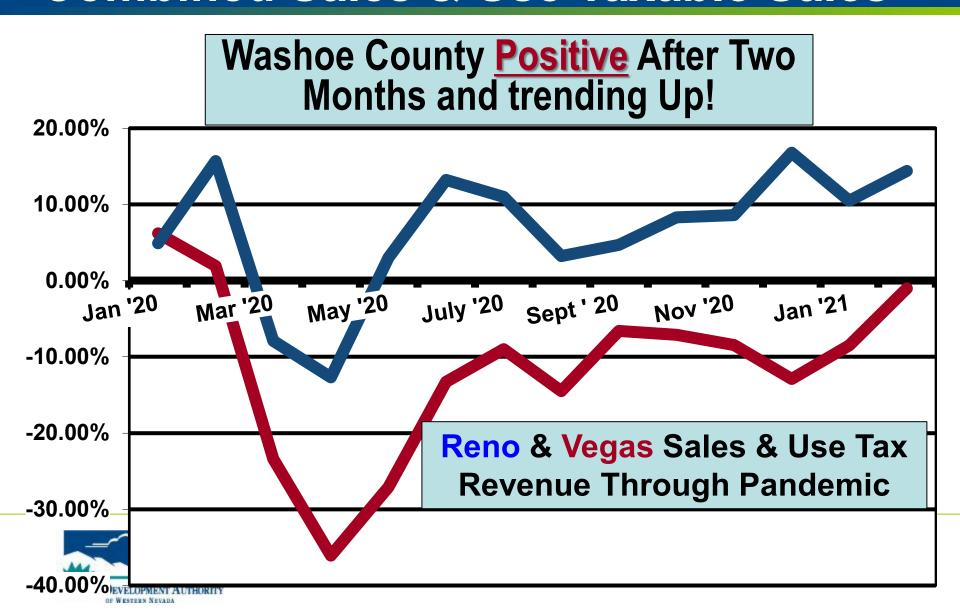




Diversification = Less Volatility



Local Revenue – Month over Month Combined Sales & Use Taxable Sales



More National Recognition

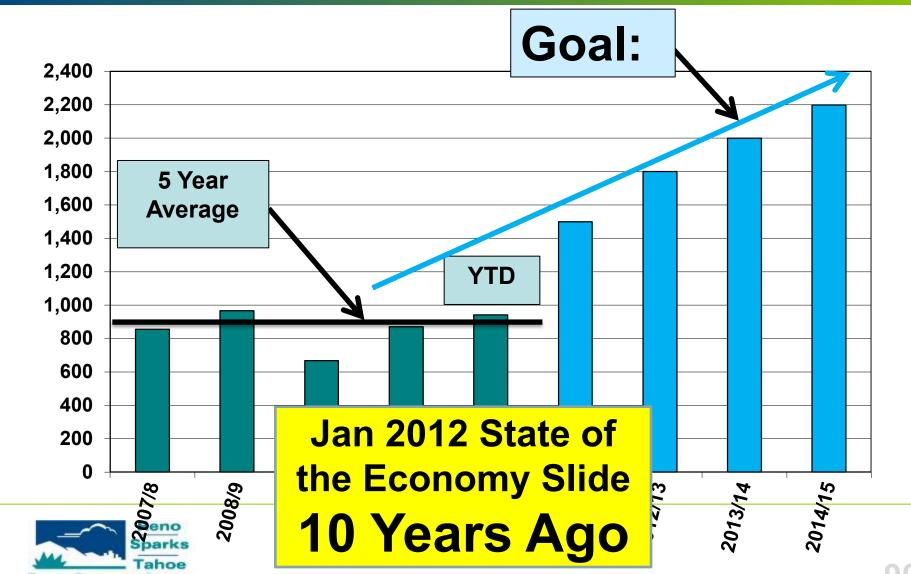
Milken Institute April 2021
 Reno #2 For Job Growth And #18 Best
 Performing Cities

Advisor Smith Solutions
 June 2021

 Reno Is #3 In Top Cities Where
 Manufacturing Is Thriving

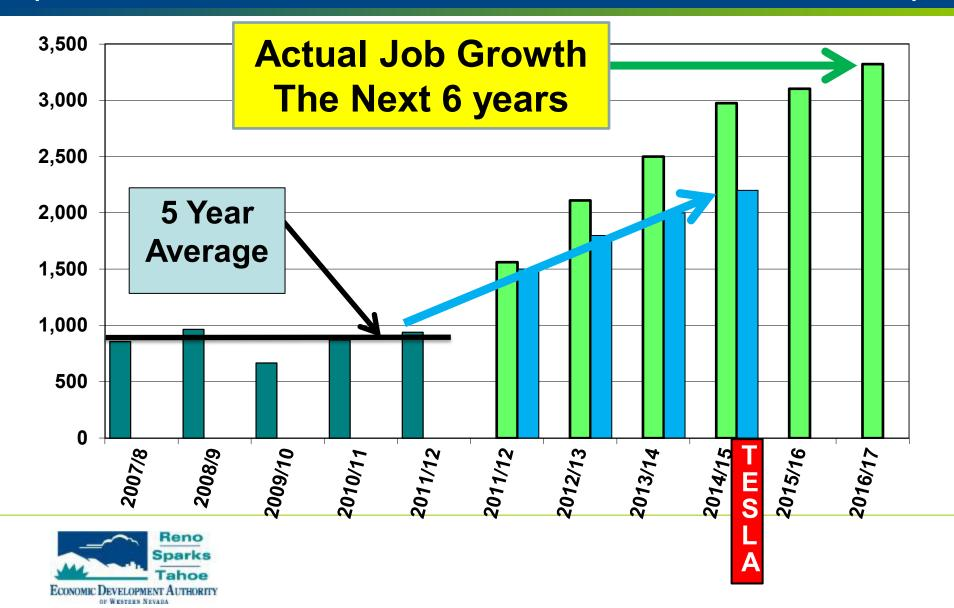
- Business Insider July 2021
 Reno Is #8 Best Cities To Start A
 Business Or To Move To
- Business Facilities August 2021 Reno-Sparks Top 10 Cities For Millennials.
- Living Cozy November 2021
 Reno Sparks Ranked #6 best place for Gen Z looking to "fly the nest"

EDAWN Assisted New Jobs 2007-2012



EDAWN Assisted New Jobs 2007-2019

(Tesla / Panasonic Jobs Not Counted IN EDAWN Numbers)



2012 Legs Of Economic Development



EDAWN

FOCUS

Workforce Development Entrepreneurial Development

Quality Job Attraction Diversified And Resilient Economy





Community Development

EDAWN

FOCUS

Workforce Development Entrepreneurial Development

Quality Job Attraction

Quality Job Retention



Community Development

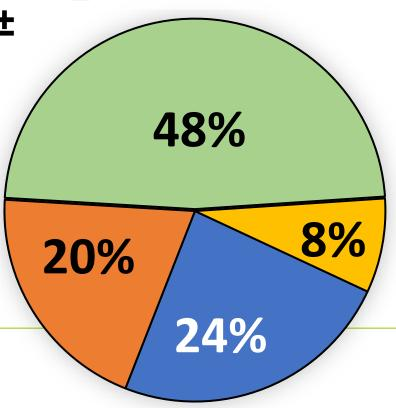
How Did We Do In 2021?

- 25 New Companies
- New Jobs 3,100±
- Average Wage \$64,000±
- Corporate HQ's 11
- Co's From <u>CA</u> 17
- Companies In <u>Tech</u>
 Sector 12

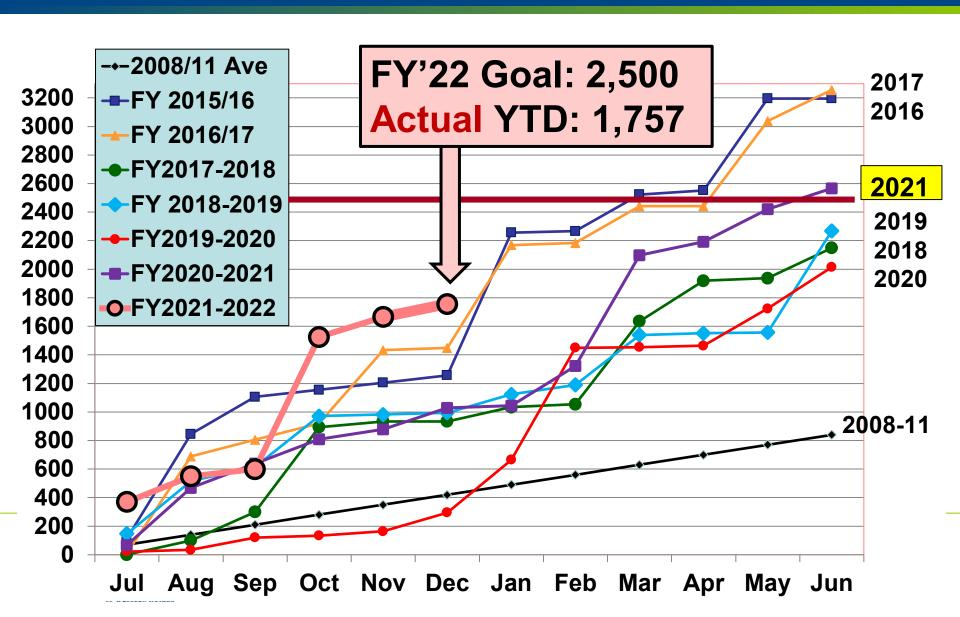
Great Job Stan, Chris And Norma!



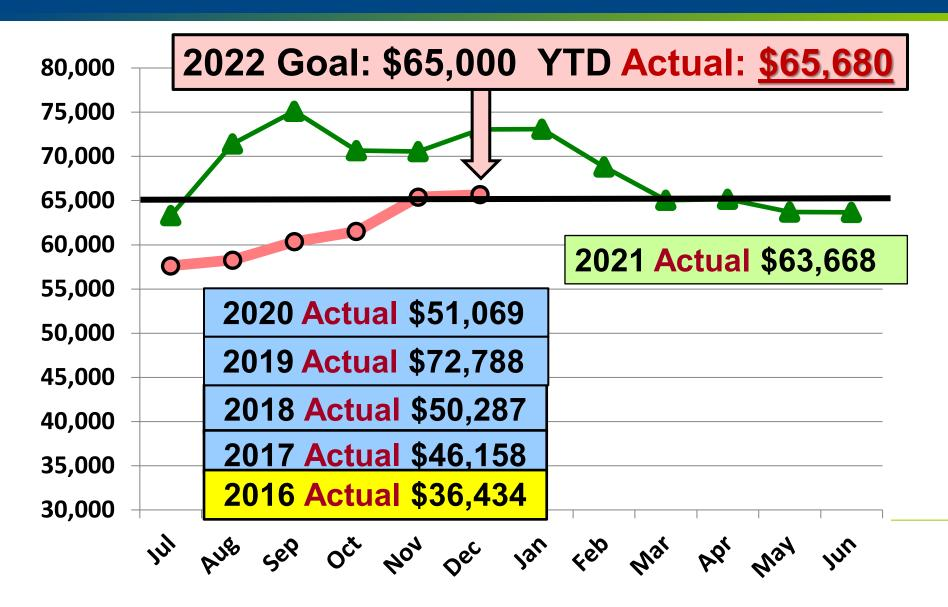
- Dis / Log / E-Com
- Technology
- Back Office



Jobs Announced



Average Wage FY 2021



Pending Announcements

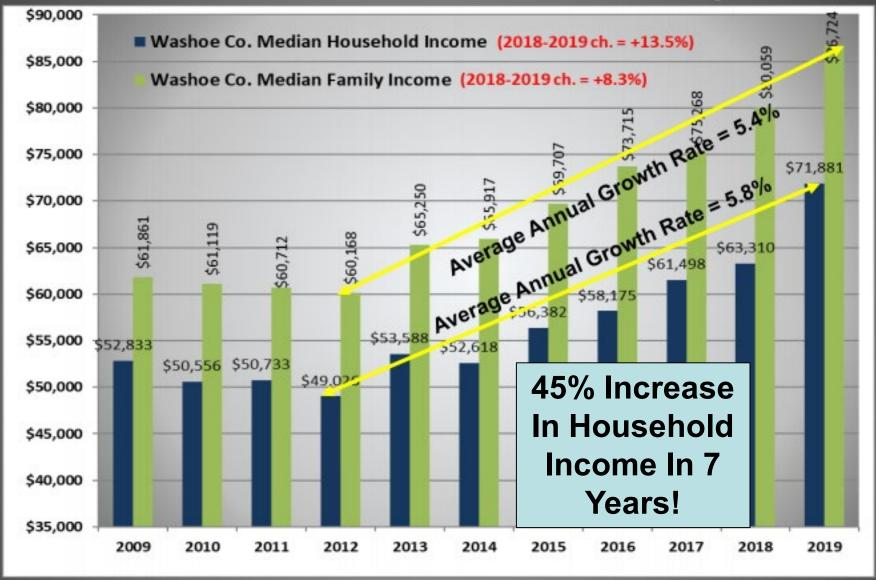
Industry	Jobs	HQ	Confidence	Relocation State
Back Office	50		Very Likely	AZ
Manufacturing	175		Very Likely	AZ
Manufacturing	60		Very Likely	MT
Manufacturing	150		Very Likely	INTL
Manufacturing	100		Very Likely	CA
Manufacturing	200		Very Likely	NV
Total	735			



Hot Prospects!

Industry	Job Count	HQ	Confidence	Relocation State
Technology	350		Finalist	NY
Fintech	100	X	Finalist	INT
Aviation-Manuf.	1,600	X	Finalist	CA
Manufacturing	100		Finalist	MI
Technology	15		Finalist	CA
Health-Med.	150	X	Finalist	CA
Manufacturing	100	X	Finalist	MI
Manufacturing	200		Finalist	IL
Manufacturing	300		Finalist	CA
Total	2,915	4		

Income Trends – Washoe County



2019 Nevada Median Household Income = \$63,276 (+5.9% 8th highest increase)

Source: American Community Survey, US Census Bureau, 1-Year Average Data

2022 Attraction Priorities

- California Near Term Opportunity
- Corporate Headquarters
- Technology, Biotech, Fintech, Cleantech, And Advanced Manufacturing
- Higher Paying Jobs, > \$40 / Hour



EDAWN

FOCUS

Workforce Development Entrepreneurial Development

Attraction Attraction **Quality Job Retention**



Community Development

2021 Retention & Expansion

- 158 Company Visits
 - 138 Assisted Primary Companies
- 65% Of Companies In Growth Mode + 253 Jobs
- 44 Business To Business Connections
- 113 Business To Education Connections
- Multiple Issues Addressed
 - Workforce The Priority



Great Job Nancy, Kara, Brian, Katy & Caroline!

EDAWN

FOCUS Entrepreneurial Developmential

Quality Job Retention

Workforce Development

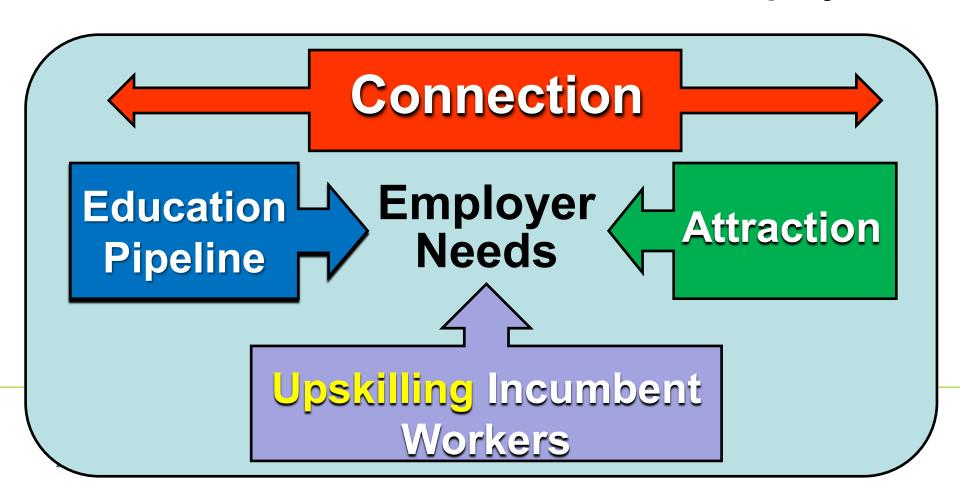
Attraction Attraction

Community Development

Reno Sparks
Tahoe
ECONOMIC DEVELOPMENT AUTHORITY

Workforce Program – What We Do

Guide Workforce & Community Partners To Meet The Current And Future Needs Of Our Employers



2021 Workforce Highlights

- Supporting Initiatives To Address Identified Workforce Challenges
- Level Up Northern Nevada Reskill Initiative: Connect Seekers, Education & Employers
- Robotics Coordinator Supporting Community Efforts To Grow Robotics And Coding K-12
- 783 New Engagements At Robotics Studio



Workforce At A Glance


- Diversified Economy Provides Opportunities:
 121,124 Job Postings 2021 In Reno- Sparks
- Workforce Challenges:
 - COVID Recovery, Industry Changes, Housing Prices, Child Care, Transportation, etc.
- What Can Employers Do?
 - Employer Pay, Flexibility And Advancement
 - Partnerships With Education
 - Collaboration With Regional Workforce Entities
 - Strong Employee-Centered Culture



Developing Skills Of The Future

- WCSD <u>CTE</u> Simulated Workplace <u>Partnerships</u>
- Girls On The Run & First Nevada – Robotics Camp
- TMCC Career Immersion Pilot Program
- PBS "STEM Works" Videos
- Industry Focused Career Counseling



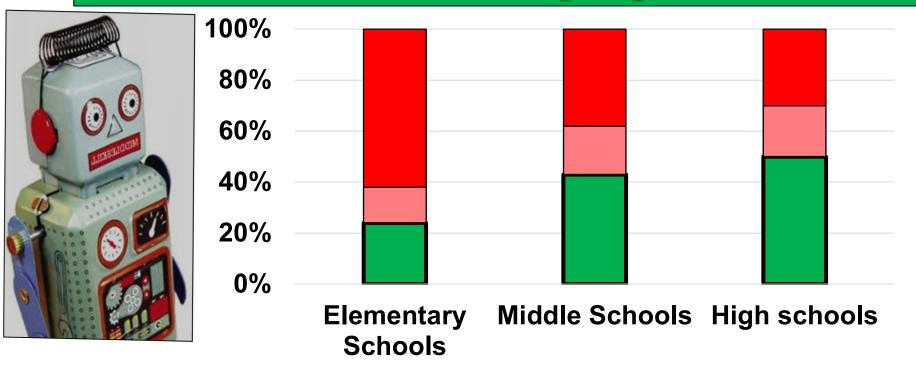




2023 Robotics Challenge!

Robotics Program In Every School!

Green = A Team Or Class Ongoing At The School





Only One Third of Our Schools Green

Talent Attraction – To Fill Gaps

- Strategic Partnerships
- Monthly Recruiting Roundtable
- HR & Recruiter Presentations
- Livability National Media Campaign
- Resume Database & Company Showcase
- Https://Workliveplayrenotahoe.com
- Regional School Initiative





Where The Talent May Come From









TMCC

WNC







UC Merced



San Jose State



UC San Francisco



Cal State Chico



UC Berkeley



Oregon Tech



Arizona State



Attract Talent

Regional Schools = 7 x Local

- Sacramento State: 8,000
 Electrical Engineering
- San Jose State: 5,900
 Engineering
- UC Berkeley: 12,900
 Marketing/Tech Sales
 & Entrepreneurship
- UC San Francisco: 4,200
 Nursing

- Cal State Chico: 4,000
 Advanced Manufact
- <u>UC Merced:</u> 1,900 Biological Sciences
- Oregon Tech: 1,300
 Computer & Engineering
- Arizona State: 25,000 Business



63,000 Graduates Regionally To Augment Our Local 8,600

EDAWN

FOCUS

Quality Job Retention

Workforce Development

Entrepreneurial Development

Attraction Job





Startup Growth In 2021

- 24 NEW Startups Formed
- 400 NEW Startup Jobs
- 21 Startup Relocations Including:





Great Job Doug, Bryan And Katie!

Start-up Does Not Mean Small!

Cleantech:

LEDGER[®] ()klir[™]



BatteryTech:







Fintech:





Other Tech:







The Rise Of An Innovation Economy!

Venture Backed Investment In 2021

\$1.4 Billion Dollars Raised By Local

Technology Startups:

- Redwood Materials \$750 M
- Klir \$19 M
- Nanotech Energy \$64 M
- Azibo \$24.5 M
- Iris Automation \$13 M







Seed Capital Impacts 2021

Reno Seed Fund:

- Direct \$1.2M Into Local Seed Stage Startups
- Startups Raised Another \$12M 10X leverage Diversity Of Pre-Seed / Seed Capital Increasing:







Thanks to Gene Wong For His Leadership!



2022 Goals: Start, Integrate, Diversify

Start:

Attract And Grow New Startups

Highly Targeted Lead Generation

Integrate:

Build A Resilient Startup Community

Connect Founders, Funders & Talent

Diversify:

Launch New Accelerator Programs

 Expand Access To <u>Diverse Capital</u> Sources



Get Ready For An Exciting Announcement!

EDAWN

FOCUS

Workforce Development Development al

Attraction Attraction

Community Development





Community Development Initiatives

- Funding For School Infrastructure WC-1
- EPIC Report And Update
- Downtowns Revitalization & Start-Up Row
- Arts and Culture Art Map; Business & Arts
- Regional Trails Coordinated Planning
- Transitional Housing Dorms on Sage Street
- Regional Land's Bill & Lands Study
- Nevada Cares Campus Homelessness

In Support Of Our Local Governments and Partners!



Concerns and Community Challenges

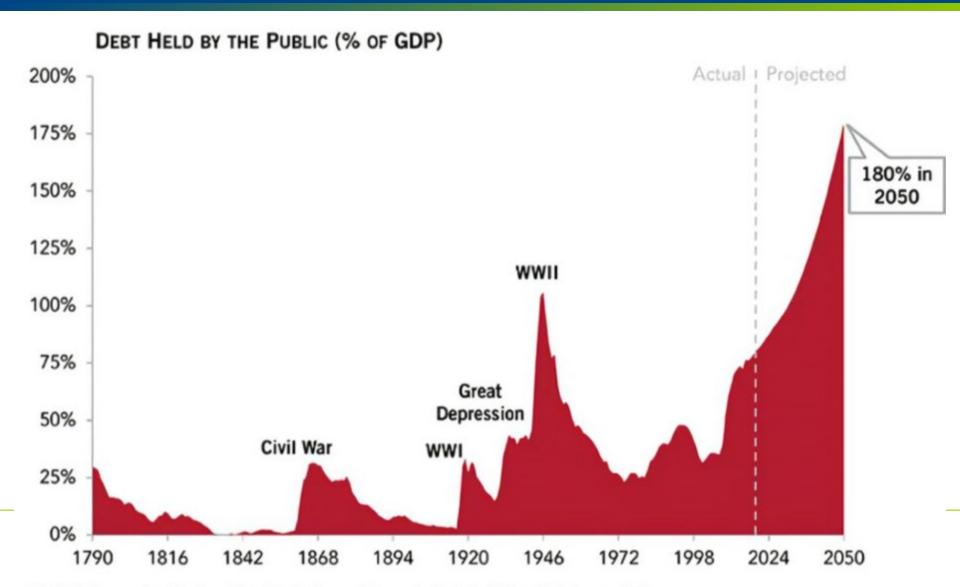


Reno
Sparks
Tahoe
ECONOMIC DEVELOPMENT AUTHORITY
OF WESTERN NEVADA

- 1. Inflation
- 2. Workforce Availability
- 3. Homelessness
- 4. Affordable Workforce Housing

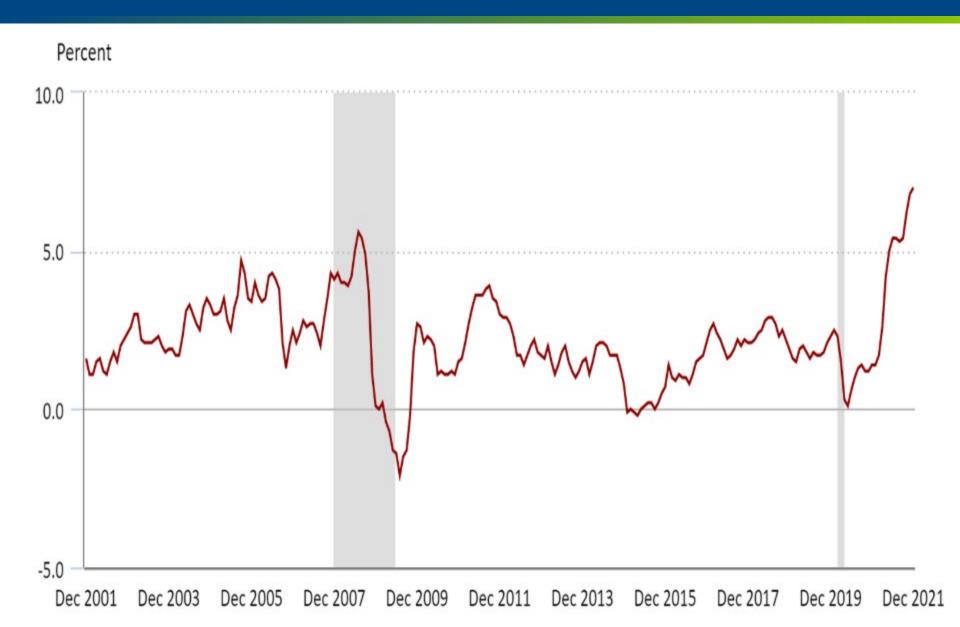


National Debt Expected To Grow




SOURCE: Congressional Budget Office, The Budget and Economic Outlook: 2020 to 2030, January 2020.

Consumer Price Index At 40 Year High



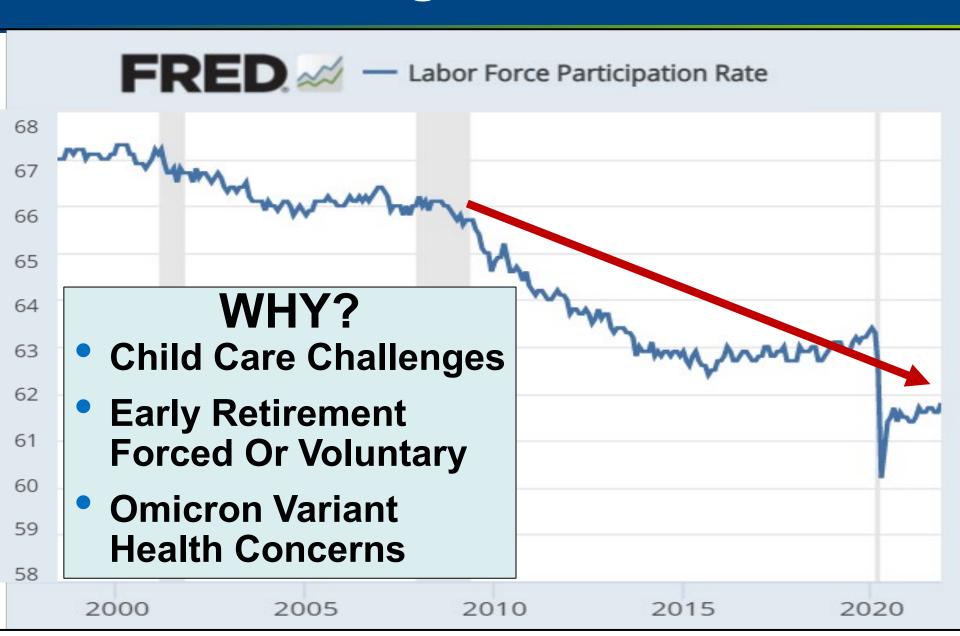
Inflation Likely To Continue



- Four Expected Fed Rate Hikes in 2022
- Supply Chain Issues
- Labor Shortage Employee Wages Up
- Mortgage Rates And Housing Costs Up
- Cost Of Capital Investment Up
- Energy Costs Way Up –
 Gas \$2.00/Gal in 2020



Decreasing Labor Force



The Great Resignation

Number of people quitting their jobs in the United States, seasonally adjusted



Source: U.S. Bureau of Labor Statistics

Greatest Challenge Affordable Housing

- Far Fewer Housing Units Than We Need
- Not Just Here But <u>A National Problem</u>
- Housing Shortage <u>Impacts</u>:
 - Drives Up Prices
 - Forces Low Income Citizens Out
 - Increases Sprawl And Traffic
 - Increases Homelessness
 - Less Attractive







The Impacts:

- The Positives! Many
- The Concerns:
 - Modest Traffic Increase Especially In Sparks
 - Cost Of Living / Housing Increases
 - Limited Housing / Rental Availability
 - Availability Of Workforce
 - Retention Of Workforce
 - Shortage Of Construction Workers
 - Need To Grow Government Services



Jan 13, 2015
Seven Years Ago!

Housing Supply!

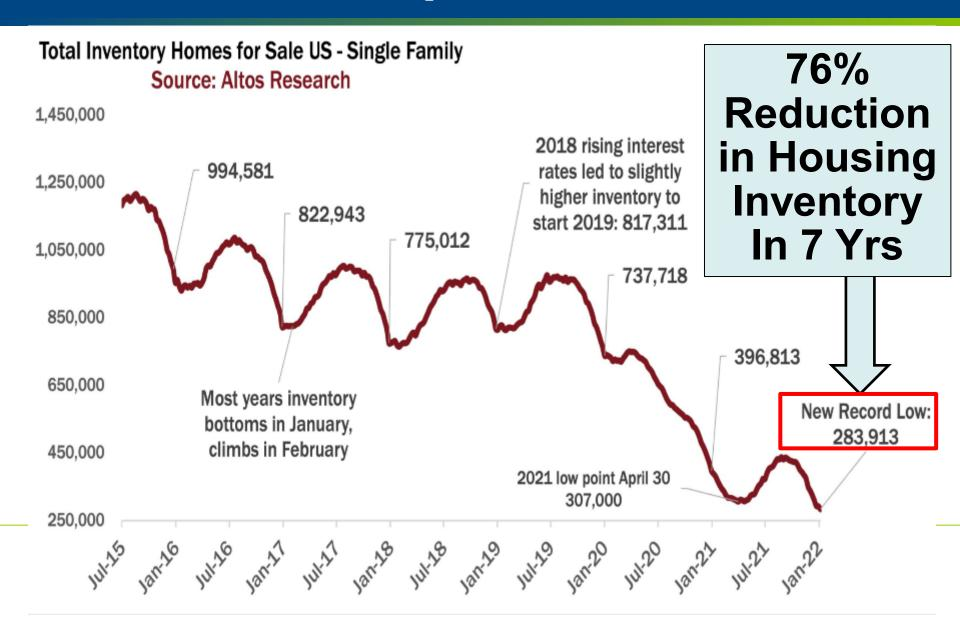


News News Briefs Events People Book of Lists Best in Business Magazines

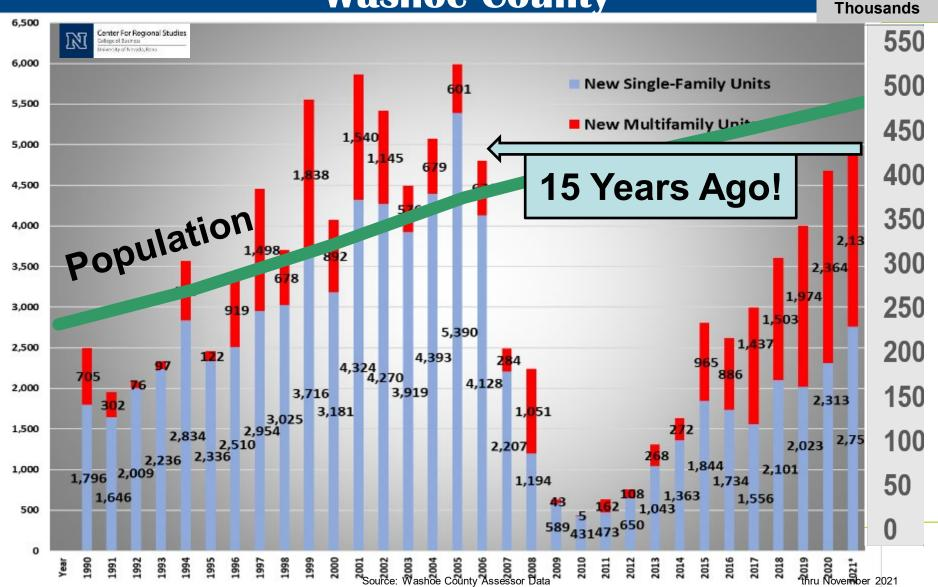
Median home price in Sparks jumps to record \$521,750



Total Inventory: Homes For Sale



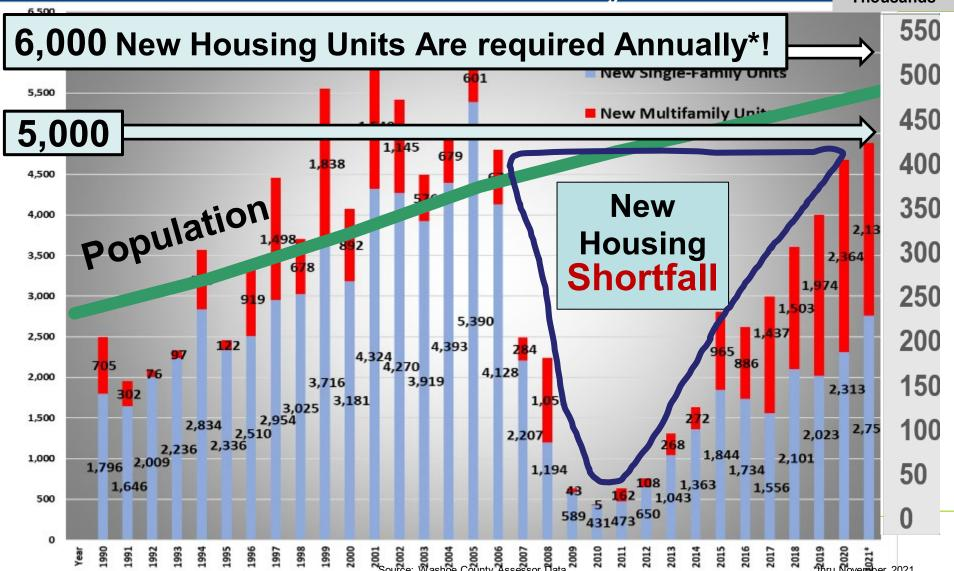
New Residential Housing Supply Washoe County Population in Thousands

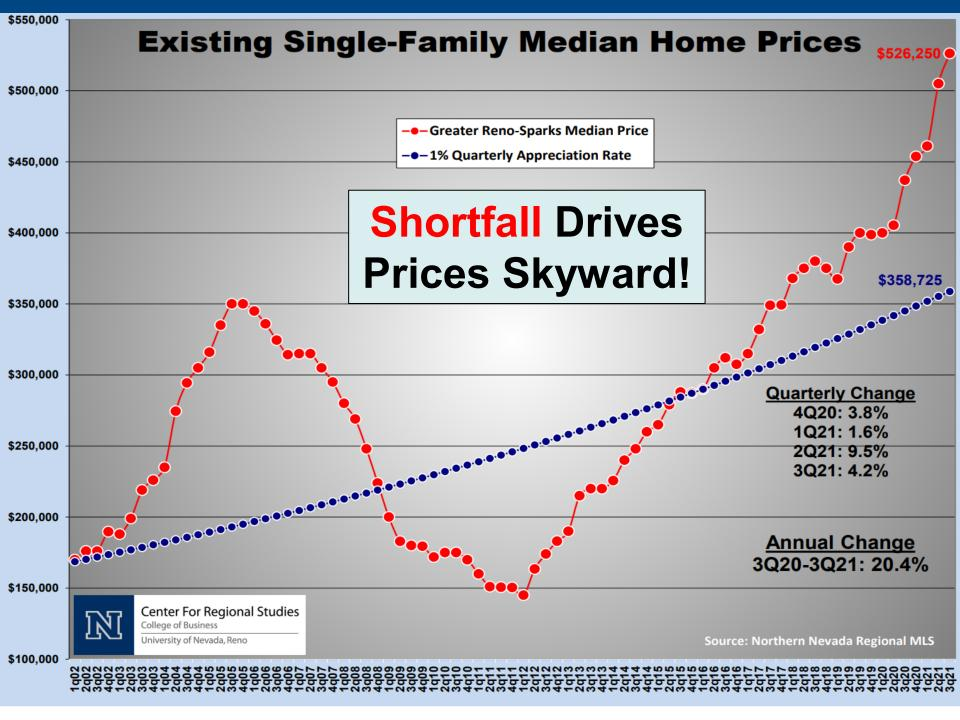


New Residential Housing Supply

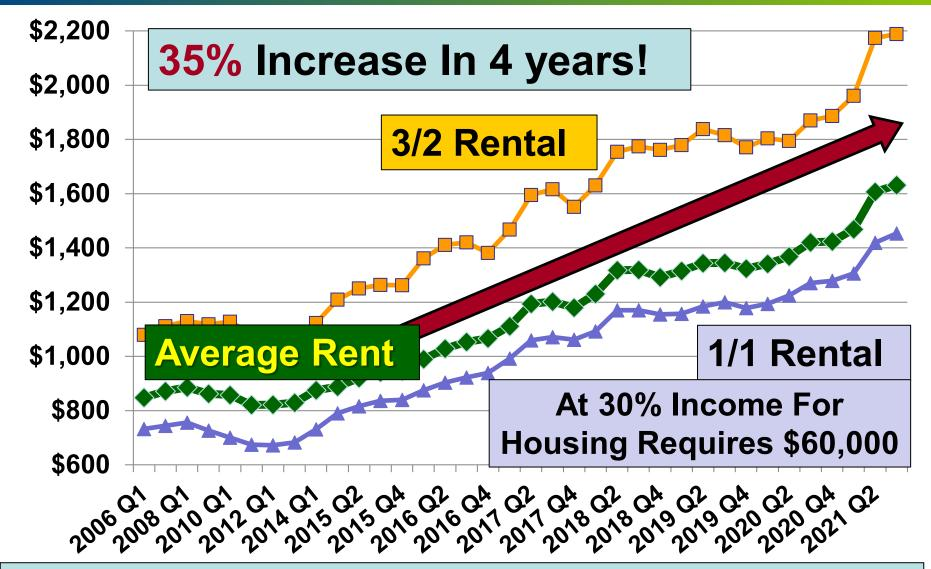
Washoe County

Population in Thousands





Lack Of Housing Driving Rental Costs Up! If You Can Find One – Vacancy Rate at 2%



Johnson Perkins Griffin, LLC Apartment Survey 3rd Qr. 2021 Data Reno/Sparks Metro

Denials, Appeals & Delays Costly!

- NIMBY's And Some Council Members Caused Four-Year Delays On 10,000+ New Units (Daybreak, Meridian 120 South, Mortensen Ranch, & Stonegate)
- Delays <u>Reduce Supply</u> And <u>Drive-Up Prices!</u>
- Housing Prices Have Increased 60% in these 4 Yrs
- The Cost To Homebuyers \$4,000 More Per Month!
- Now Many Can't Afford To Buy So They Must Rent



Thanks To Mayor Schieve & The Reno Council For Their New Affordable Housing Initiative!

Some Ideas To Consider!

- Fee Reduction / Waivers For Affordable Housing
- Incentivize <u>Affordable</u> Housing
- Discount <u>NIMBY</u> Resistance To Infill



- Local Government Accelerated Approvals
- Support And Encourage More Multifamily Zoning
- Promote Accessory Dwelling Units = \$600M
- Stop Senseless Appeals
- Support Lands Bill

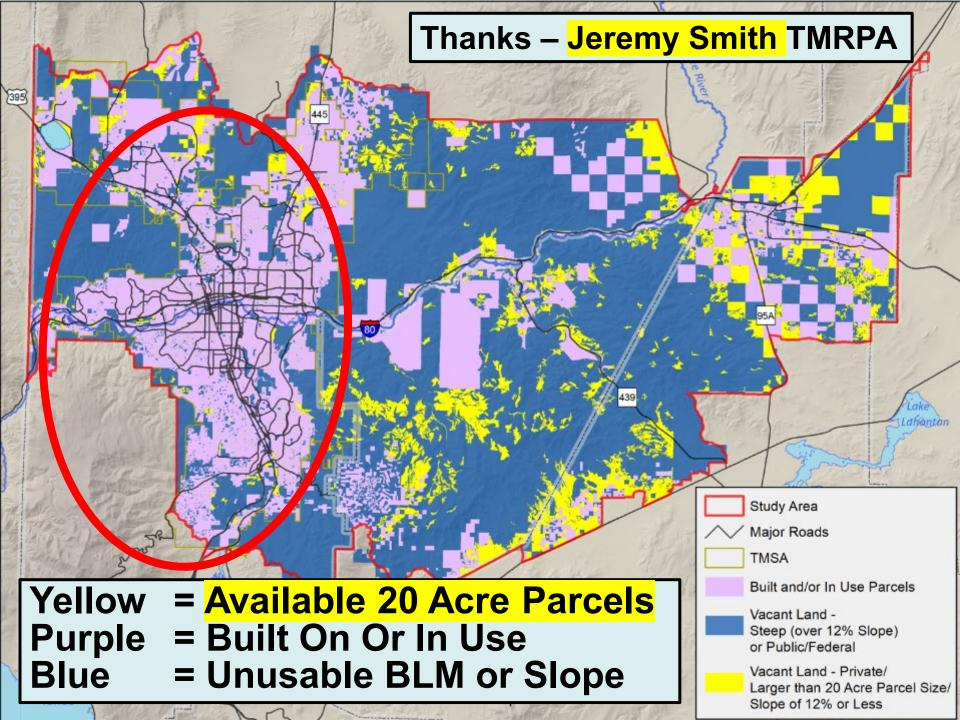




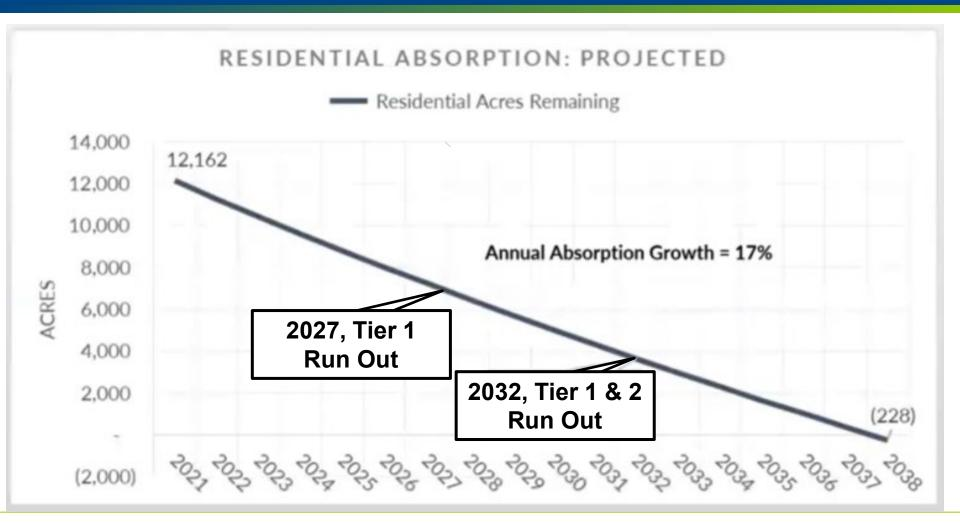
Northern Nevada Land Use Study

- Dec 21st RCG Economics Report Northern Nevada <u>Vacant Land Analysis</u>
- Project Land Use <u>Needs</u> Going Forward
- To Document <u>Available Land All Uses</u>
- Partnering With NAIOP And Local Governments
- Identify When We Run Out Of Land
- Findings: RCG Projects That The Region Will
 Absorb Most Desirable: Residential Land By 2027
 - Industrial Land By 2041





Lands Study To Project Shortfalls





So We're Running Out Of Land, Now What?

- Truckee Meadows Lands Bill Opens Up BLM Land NE Of Sparks For Sale And Local Use
- 85% Of The State <u>Federally Owned</u> Land
- The 10% Generated From Land Sales Goes To:
 - Conservation Initiatives
 - Hazardous Fuels Reduction Wildfire Prevention
 - Acquisition Of Environmentally Sensitive Land
 - Parks, Trails, And Natural Areas



Provides Land For Housing

Zero Homelessness Is Possible

- Collaborative Methodology
- Community-Wide Commitment
- System That Monitors Each Person In Real-Time
- Increase Affordable Housing
- Fund Programs And Facilities Adequately



Functional zero
indicates a community
has measurably ended
homelessness—and
that they are sustaining
that end.

Communities Achieving Zero

Arlington County VA: 229,164 Bergen County NJ: 938,506 • Ft Myers/Lee County FL: 701,892 Gulfport/Gulf Coast Regional MS: 485,889 Lake County/North Chicago IL: 703,910 Lancaster City & County PA: 536,624 1,040,116 **Montgomery County MD:** Norman/Cleveland County OK: 274,458 • Riverside City & County CA: 2,361,026 Rockford, Boone County IL: 340,463 **Abilene TX:** 122, 999



Average Size 661,000



A Chronically Homeless Person Costs Taxpayers An Average Of \$35,578 Per Year.

\$35,578 x 2,000 = \$70M / Year!



Summary of Costs

Total Estimate = \$38.4 Million

\$8 Million Phase I Sprung Additions & Carryover

\$17.1 Million Phase II New Construction, Outdoor Space, Roads & Parking

\$8.6 Million Phase I and II Soft Costs for

Design, Construction Fees, Permits, etc

\$4.7 Million Governor's Bowl Infrastructure, Safe Camp & Cooling/Warming Facility & Soft Costs




Phase Two: Addresses Needs

- Intake Office
- Secure Storage
- Cafeteria & Serving Kitchen
- 50 Bridge Housing Units
- Resource & Day Center
- Therapy & Office Space
- Partitions for Separation
- Laundry & Sterilization
- Facilities Maintenance







Cares Campus Capital Campaign

Private Philanthropy	Amount
 Day Center Building Purchase 	\$2,500,000
 Day Center Renovation 	\$1,500,000
 Resource Center – Case Management 	\$1,500,000
 Green Space, Pet Facilities, Signage 	\$700,000
 Cafeteria and Warming/Serving Kitchen 	\$620,000
 Shelter Walls & Partitions 	\$1,700,000
 Campaign-Related Costs 	<u>\$395,000</u>
• Total	\$8,915,000



Cares Campus Staffing Increases

- 29 Additional Staff Approved By Commissioners – Jan '22
- 14 Additional Front Line Staff
- Diversion / Intake Team
- 21 Case Managers
- 6 Mental Health Counselors
- 2 Additional Admin Staff
- 24-Hour Medical Support





Homelessness – How Can You Help?

- Donate To Community Foundation Of Northern Nevada: Nevada Cares Campus
- Take A Tour (*Future Date)
- Be An Active Advocate For This Effort
- Invite Others Including Corporations And Foundations To Donate
- Bring Us Your Problem-Solving Ideas
- Stay Informed: Track On Washoe County Website <u>https://www.washoecounty.gov/homelessness/index.php</u>



Believe In the Vision – Zero Functional Homeless!

How Can You Help - Homework!

- 1. Support
 Affordable
 Housing Efforts
- 2. Resolving
 Homelessness
 Here & Now
- 3. Support Lands Bill
- 4. Support / Invest In EDAWN!





Regional Public / Private Partners

City of Reno	UNR	State Offices
City of Sparks	TMCC / WNC	Nevada JobConnect
City of Fernley	DRI	NVIE
Washoe County	RSCVA	Reno-Tahoe Airport Authority
Storey County	The Chamber	NV Energy
Washoe County School District	Nevada Museum of Art	Downtown Reno Partnership
GOED	RTC	Investors
DETR	NCET	Many Others!

Special Thanks To The EDAWN Board, Our Investors And The **EDAWN Staff**



Great Job Sheila, Rae, Pam, Mona And Tamera!